
8764 Union Centre Drive West Chester, OH 45069

Office Suite For Lease 2,471 SF





AVAILABLE:

2,471 SF End-cap unit Occupancy 8/1/2025

USES:

Professional Office

OFFERED AT:

Asking rate \$15.00 - \$18.00 PSF NNN 2024 OpEx: \$6.14 PSF

(\$2.69 CAM, Ins \$0.39, Taxes \$3.06)

CO-TENANTS:

OR Colan, Pediatric Care Inc, Butler County Visitor's

Bureau & Midwest Eye Institute

LOCATION:

Prime location off I-75 at the Union Centre exit, centrally positioned between Cincinnati and Dayton. Just 3 miles north of I-275, with easy access to CVG and DAY international airports and two local airports. Surrounded by a vibrant mix of retail, dining, and services, many within walking distance.

SUMMARY:

- 6 private offices, reception/waiting area, conference room, restroom, work room & kitchen
- · Private suite entrance
- · Front and rear doors
- Highly desirable area w/approx 25,000 VPD
- · Ample, convenient parking for all tenants and guests
- Many amenities nearby and strong demographics

North Ridge Realty Group

7182 Liberty Centre Drive, Suite M West Chester, OH 45069

Marshall Stretch

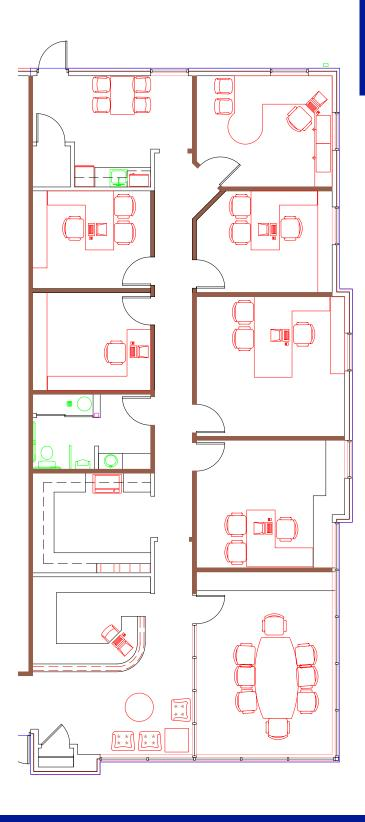
VP Sales & Leasing 513.504.8232 Mobile

Susan Stretch

FLOOR PLAN

8764 Union Centre Drive

Office For Lease 2,471 SF



North Ridge Realty Group

7182 Liberty Centre Drive, Suite M West Chester, OH 45069 Marshall Stretch

VP Sales & Leasing 513.504.8232 Mobile

Susan Stretch Senior VP 513.315.8522 Mobile

PROPERTY PHOTOS

8764 Union Centre Drive

Office For Lease 2,471 SF









North Ridge Realty Group 7182 Liberty Centre Drive, Suite M West Chester, OH 45069 Marshall Stretch VP Sales & Leasing 513.504.8232 Mobile Susan Stretch Senior VP 513.315.8522 Mobile

AERIAL MAP

8764 Union Centre Drive

Office For Lease 2,471 SF



North Ridge Realty Group

7182 Liberty Centre Drive, Suite M West Chester, OH 45069

Marshall Stretch

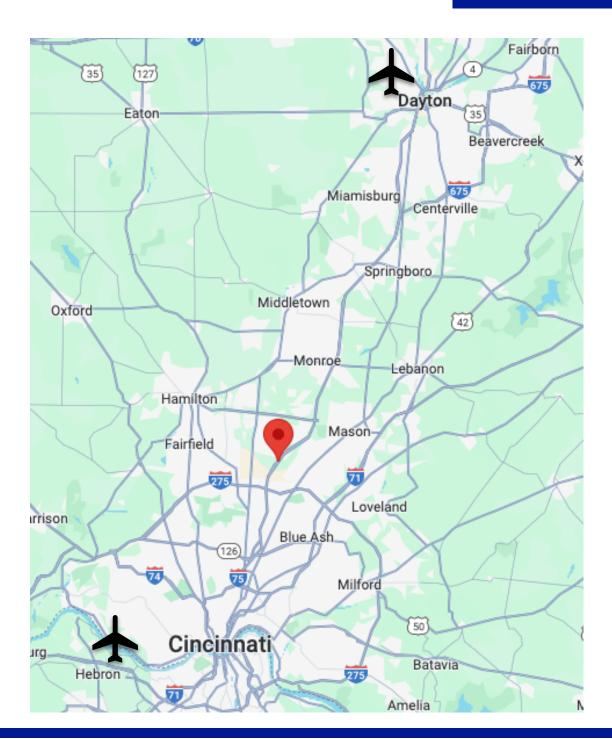
VP Sales & Leasing 513.504.8232 Mobile

Susan Stretch

OVERVIEW MAP

8764 Union Centre Drive

Office For Lease 2,471 SF



North Ridge Realty Group

7182 Liberty Centre Drive, Suite M West Chester, OH 45069 **Marshall Stretch**

VP Sales & Leasing 513.504.8232 Mobile

Susan Stretch

DEMOGRAPHICS



West Chester has been named multiple times by Fortune Magazine as one of the top communities to live in the nation and Ohio Magazine has named it one of the best places to work for 3 years in a row.

8764 Union Centre Drive

Office For Lease 2,471 SF

Demographic Summary Report

8750-8764 Union Centre Blvd, West Chester, OH 45069						
Building Type: Class B Office	Total Availab		63(61, 011 43	003		
Class: B	% Lease	ed: 100%				
RBA: 16,556 SF	Rent/SF/	Yr: -				
Typical Floor: 16,556 SF			-	-	- INDEED	1
Radius	1 Mile		5 Mile		10 Mile	
Population						
2029 Projection	3,509		142,625		576,514	
2024 Estimate	3,475		140,420		568,207	
2020 Census	3,539		137,491		568,619	
Growth 2024 - 2029	0.98%		1.57%		1.46%	
Growth 2020 - 2024	-1.81%		2.13%		-0.07%	
2024 Population by Hispanic Origin	118		11,424		32,840	
2024 Population	3,475		140,420		568,207	
White	-,	70.04%	,	65.60%	382,784	67.379
Black		10.16%		14.57%	88,863	
Am. Indian & Alaskan	2	0.06%		0.22%		0.149
Asian	441	12.69%	11.304	8.05%	40.632	7.15%
Hawaiian & Pacific Island	2	0.06%		0.14%		0.129
Other	242	6.96%		11.42%	54,445	
U.S. Armed Forces	0		116		285	
Households						
2029 Projection	1,354		54,197		221,227	
2024 Estimate	1,341		53,321		218,252	
2020 Census	1,372		51,851		218,639	
Growth 2024 - 2029	0.97%		1.64%		1.36%	
Growth 2020 - 2024	-2.26%		2.84%		-0.18%	
Owner Occupied	1,063	79.27%	36,218	67.92%	146,373	67.079
Renter Occupied	278	20.73%	17,103	32.08%	71,879	32.939
2024 Households by HH Income	1,344		53,320		218,252	
Income: <\$25,000	87		6,005	11.26%	28,366	13.009
Income: \$25,000 - \$50,000		11.68%	7,976	14.96%	36,542	
Income: \$50,000 - \$75,000	113	8.41%	7,702	14.44%	34,364	15.75%
Income: \$75,000 - \$100,000		11.38%	7,439	13.95%	30,752	14.09%
Income: \$100,000 - \$125,000	159	11.83%	6,544	12.27%	24,585	11.269
Income: \$125,000 - \$150,000	129	9.60%	4,242	7.96%	17,391	7.979
Income: \$150,000 - \$200,000	169	12.57%	6,847	12.84%	20,731	9.50%
Income: \$200,000+	377	28.05%	6,565	12.31%	25,521	11.699
2024 Avg Household Income	\$155,423		\$113,808		\$106,728	
2024 Med Household Income	\$125,581		\$91,725		\$83,011	



© 2025 CoStar Group - Licensed to North Ridge Realty Group - 981993

2/5/2025

North Ridge Realty Group

7182 Liberty Centre Drive, Suite M West Chester, OH 45069

Marshall Stretch

VP Sales & Leasing 513.504.8232 Mobile

Susan Stretch